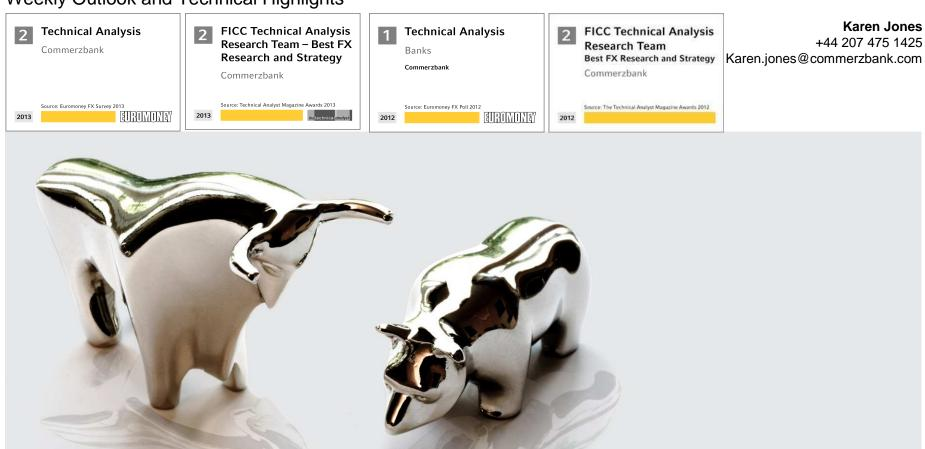


Strategic Technical Themes

Wednesday, 18 September

Weekly Outlook and Technical Highlights





Summary

Key Points:

- 1. We estimate that the US dollar weakness will terminate in approximately 1%, i.e that EUR/USD strength should fail ahead of 1.325.
- 2. AUD/USD strength is viewed as corrective and we look for this to terminate .9388/.9510 and resume its longer term down move.
- 3. We look for GBP/USD to falter ahead of the 1.6000/35 psychological and Fibonacci resistance
- 4. Short term strength in the bund is viewed as corrective and our favoured scenario is that this will fail circa 139.00/48.
- 5. EU and US swap curves are narrowing near term and we look for a slide back to the their respective 55 day moving averages
- 6. US T-Notes December contract is upside corrective and we are looking for a deeper corrective rebound to the 126-05 June high
- 7. Credit bull move remains intact but looking for failure at previous highs.
- 8. Sovereign Spreads Italy 10Y-Spain 10Y initial target met. Allow for profit taking.
- 9. Spot Gold support at 1300 has crumbled. Looking for a slide to 1272 then 1234 en route to the 1180 June low

Technical Trade Ideas

Date	Instrument	Trade Idea	Stop	Take Profit	Outcome	P&L
22.08.2013	EUR/USD	Sell at 1.3370, add at 1.3420	Lower the stop from 1.3415 to 1.3350	1.3025	Short at 1.3370, stopped 1.3350	+0.15%
18.09.2013	GBP/USD	Sell at market, add 1.6000	Stop 1.6050	1.5500		



Bullish and bearish trending signals

Bullish (ADX>20, MACD>0 and +DI>-DI)					
Long Name	C1	C2	C3	C4	
Natural Gas Future (continuous)	\checkmark	\checkmark	√	✓	
EUR-SKK X-RATE	\checkmark	\checkmark	√	✓	
S&P 500 INDEX	\checkmark	\checkmark	\checkmark	✓	
NEW ZEALAND DOLLAR SPOT	\checkmark	\checkmark	√	\checkmark	
AUSTRALIAN DOLLAR SPOT	\checkmark	\checkmark	\checkmark	\checkmark	
BRITISH POUND SPOT	\checkmark	\checkmark	√	\checkmark	
EURO SPOT	\checkmark	\checkmark	\checkmark	✓	
FTSE 100 INDEX	\checkmark	\checkmark	√	\checkmark	
DAX INDEX	\checkmark	✓	√	✓	

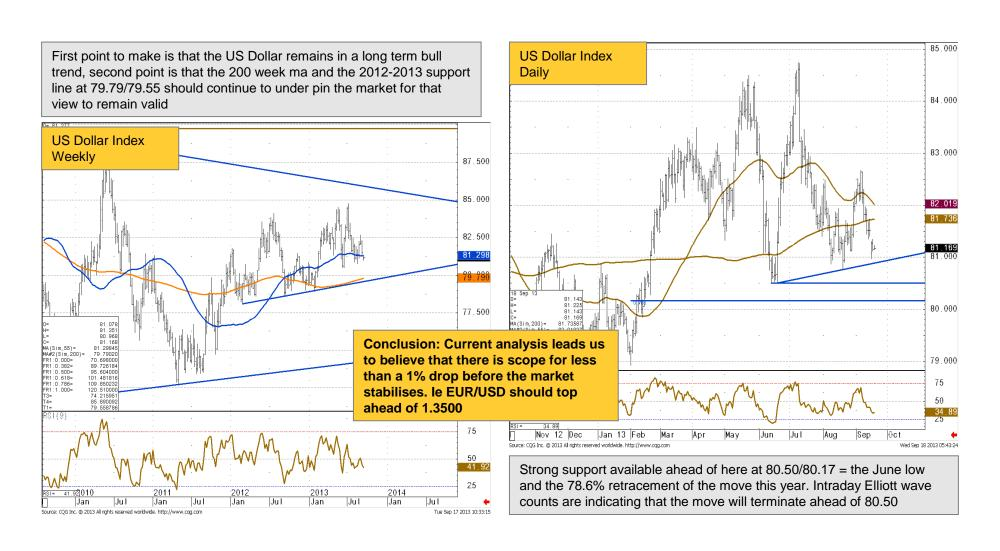
The Dollar and precious metals weakness is evident, together with stock market strength

Long Name	C1	C2	C3	C4
USDCZK Spot Exchange Rate - Price of 1 USD in CZK	\checkmark	✓	✓	✓
USDPLN Spot Exchange Rate - Price of 1 USD in PLN	√	~	✓	√
USDHUF Spot Exchange Rate - Price of 1 USD in HUF	√	√	✓	✓
USDKRW Spot Exchange Rate - Price of 1 USD in KRW	✓	√	√	~
DOLLAR INDEX SPOT	\checkmark	✓	√	~
Heating Oil Future (continuous)	\checkmark	✓	\checkmark	✓
USD-SGD X-RATE	\checkmark	✓	✓	✓
BRAZILIAN REAL SPOT	\checkmark	✓	✓	✓
PLATINUM SPOT \$/OZ	\checkmark	✓	✓	✓
RUSSIAN RUBLE SPOT	\checkmark	\checkmark	✓	✓
USDMYR Spot Exchange Rate - Price of 1 USD in MYR	\checkmark	\checkmark	√	✓
EUR-PLN X-RATE	\checkmark	\checkmark	\checkmark	✓
AMEX GOLD BUGS INDEX	\checkmark	\checkmark	\checkmark	✓
GOLD SPOT \$/OZ	\checkmark	\checkmark	\checkmark	✓
EUR-HUF X-RATE	\checkmark	✓	✓	✓
EUR-ZAR X-RATE	\checkmark	\checkmark	✓	~
EUR-GBP X-RATE	\checkmark	\checkmark	√	✓
EUR-AUD X-RATE	\checkmark	\checkmark	\checkmark	~
EUR-NZD X-RATE	\checkmark	\checkmark	\checkmark	~
EUR-NOK X-RATE	\checkmark	\checkmark	\checkmark	√
EUR-RUB X-RATE	\checkmark	\checkmark	~	✓
Coffee 'C' Future (continuous)	\checkmark	✓	~	✓
SILVER SPOT \$/OZ	\checkmark	√	V	~

NB: This is NOT a model and is intended for reference only. It is a basic system to determine if a market is trending or not. It cannot judge strength of support or resistance or whether various momentum oscillators have diverged. For this reason it is possible that the we will occasionally hold a different position to that indicated by the tables above.



Foreign Exchange - how far with the US dollar fall?

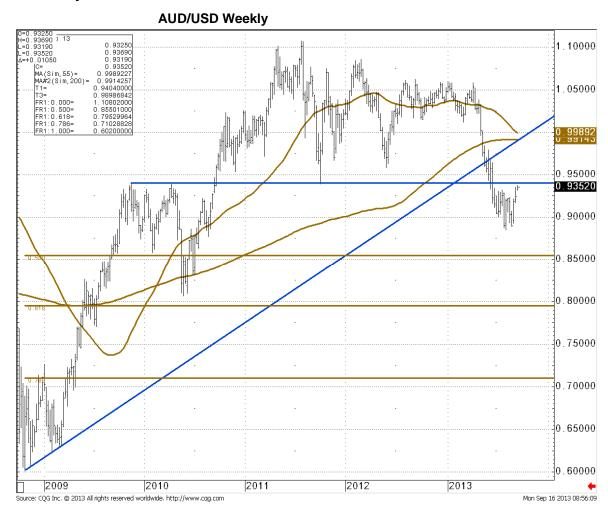




Foreign Exchange

AUD/USD strength remains corrective only

- The rebound seen from the end of August from the .8848/93 supports has been fairly solid, but remains well within the confines of a correction only. The rally will shortly encounter the previous break down point at .9388/.9404. This represents the November 2009 high, the April 2010 high and the October 2011 low, it is considered to be tough resistance and our favoured view is that we will see failure between here and the 0.9510/38.2% retracement of the move that we have seen this year so far.
- We note that the daily chart is suggesting that the sideways to higher corrective move which has been evident since the beginning of August is in fact an 'a-b-c' correction which is nearing completion. We do have a another Elliot wave count on the weekly chart, which suggests that the correction could reach the 50% retracement resistance at .9715, however this is less favoured.
- Longer term the market completed a large top in June 2013 (1.1080-.9388), which offers a downside measured target to approximately 0.7700. This top and target will remain entrenched while capped by the 0.9715 resistance.

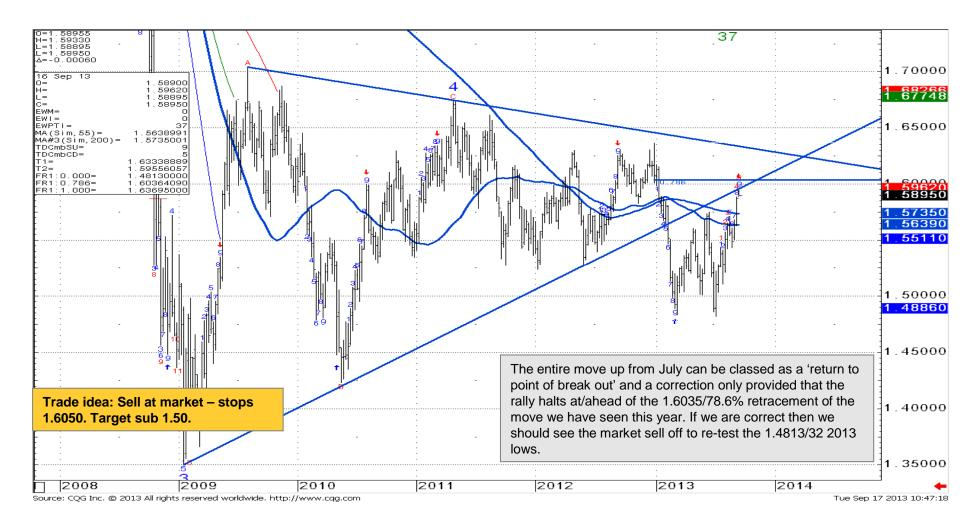


18 September 2013



Looking for GBP/USD to falter

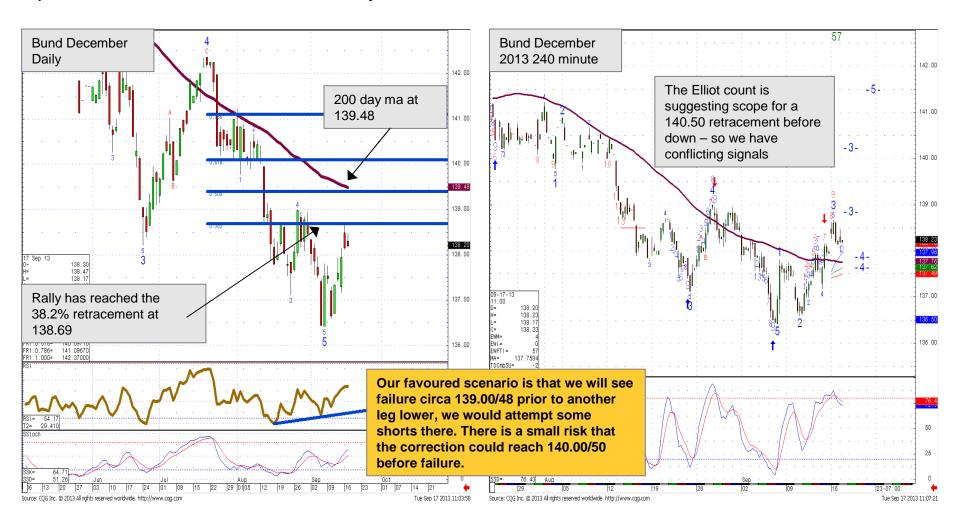
We believe the market should fail ahead of the 78.6% retracement at 1.6035





Fixed Income - the bund

Upside correction - where is this likely to terminate?





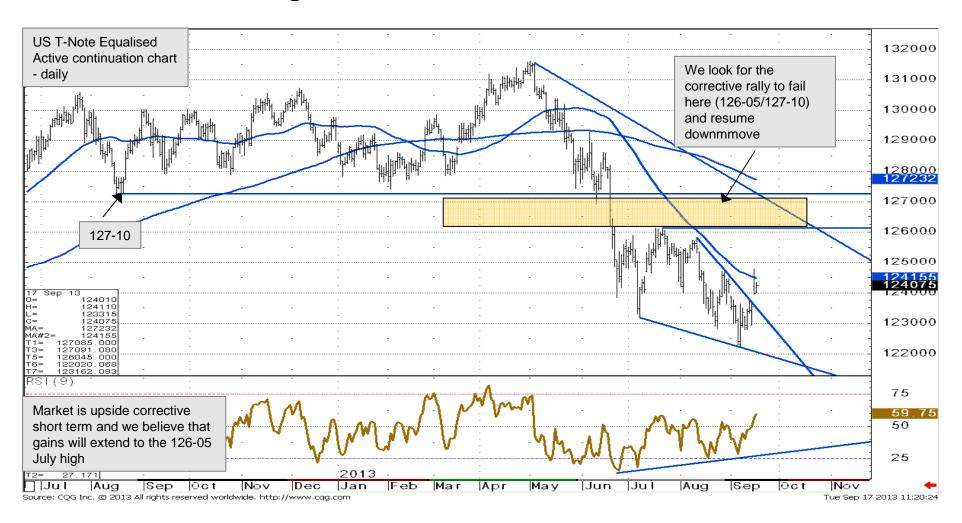
EU swap curves are correcting lower (narrowing near term)

EU 2-10 swap curve: We look for a slide back to the 55 day ma and uptrend at 1.495/1.4827





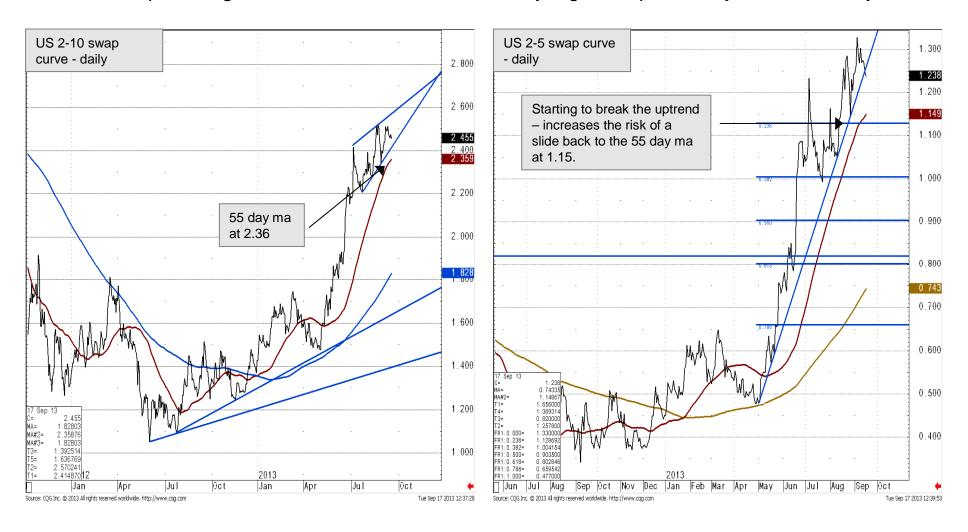
US T-Notes December contract looking for a deeper corrective rebound to the 126-05 June high





US Swap curves are narrowing near term

US 2-10 swap looking for a slide back to the 2.415 July high and potentially to 2.36 55 day ma





Credit - bull move remains intact but looking for failure at previous highs. ITRAXX 5Y Crossover Index - Daily Chart



18 September 2013



Sovereign Spreads - Italy 10Y-Spain 10Y

Initial target met (5.5=38.2% retracement)



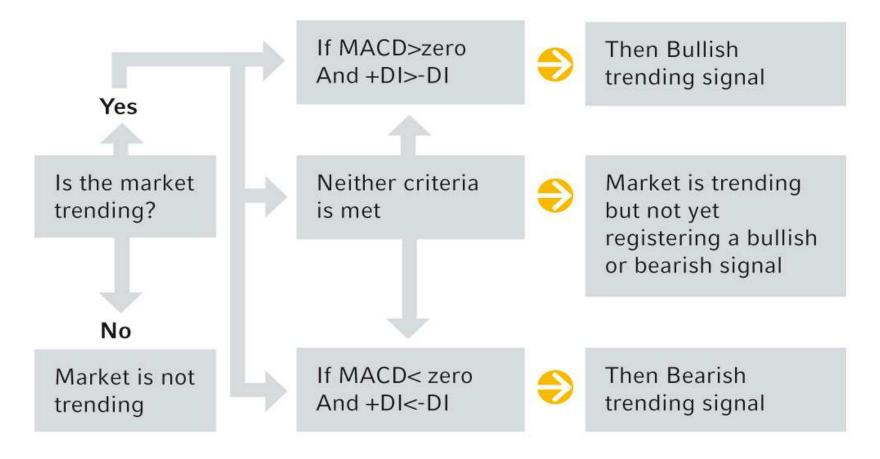


Spot Gold support at 1300 has crumbled. Looking for a slide to 1272 then 1234 en route to the 1180 June low





Trending Filter





Glossary

ADX

J. Welles Wilder developed the Average Directional Index (<u>ADX</u>) to evaluate the strength of a current trend. The ADX is an oscillator that fluctuates between 0 and 100. Even though the scale is from 0 to 100, readings above 60 are relatively rare. Low readings, below 20, indicate that the market is not trending and high readings, above 40, indicate a strong trend. It does not determine if the trend is bullish or bearish BUT just establishes whether a trending situation exists.


DI+ = positive directional indicator, DI- = negative directional indicator. Buy and sell signals are generated when DI+ and DI - crossover.

Moving Average Convergence/Divergence (MACD),

MACD uses moving averages, which are lagging indicators, to include some trend-following characteristics. These lagging indicators are turned into a momentum oscillator by subtracting the longer moving average from the shorter moving average. The resulting plot forms a line that oscillates above and below zero, without any upper or lower limits. There are many ways to use this indicator but the simplest is that when above zero is denotes market strength and when below zero denotes market weakness.

NB: This is NOT a model and is intended for reference only – it a basic system to determine if a market is trending or not, it cannot judge strength of supports or resistance or whether various momentum oscillators have diverged. For this reason it is possible that the we will occasionally hold a different position to that indicated by the tables.





Other technical analysis reports we publish are:

Monday: Daily Market Technicals (FX), FX Emerging Markets Technicals;

Tuesday: Daily Market Technicals (FX), Bullion Weekly Technicals;

Wednesday: Daily Market Technicals (FX), Commodity Weekly, Commodity Currencies Weekly Technicals;

Thursday: Daily Market Technicals (FX), Asian Currencies Weekly Technicals, FX Strategy;

Friday: Daily Market Technicals (FX), Fixed Income Weekly Technicals.



Disclaimer

This document has been created and published by the Corporates & Markets division of Commerzbank AG, Frankfurt/Main or Commerzbank's branch offices mentioned in the document. Commerzbank Corporates & Markets is the investment banking division of Commerzbank, integrating research, debt, equities, interest rates and foreign exchange. The author(s) of this report, certify that (a) the views expressed in this report accurately reflect their personal views; and (b) no part of their compensation was, is, or will be directly or indirectly related to the specific recommendation(s) or views expressed by them contained in this document. The analyst(s) named on this report are not registered / qualified as research analysts with FINRA and are not subject to NASD Rule 2711.

Disclaimer

This document is for information purposes only and does not take account of the specific circumstances of any recipient. The information contained herein does not constitute the provision of investment advice. It is not intended to be and should not be construed as a recommendation, offer or solicitation to acquire, or dispose of, any of the financial instruments mentioned in this document and will not form the basis or a part of any contract or commitment whatsoever.

The information in this document is based on data obtained from sources believed by Commerzbank to be reliable and in good faith, but no representations, guarantees or warranties are made by Commerzbank with regard to accuracy, completeness or suitability of the data. The opinions and estimates contained herein reflect the current judgement of the author(s) on the data of this document and are subject to change without notice. The opinions do not necessarily correspond to the opinions of Commerzbank. Commerzbank does not have an obligation to update, modify or amend this document or to otherwise notify a reader thereof in the event that any matter stated herein, or any opinion, projection, forecast or estimate set forth herein, changes or subsequently becomes inaccurate.

The past performance of financial instruments is not indicative of future results. No assurance can be given that any opinion described herein would yield favourable investment results. Any forecasts discussed in this document may not be achieved due to multiple risk factors including without limitation market volatility, sector volatility, corporate actions, the unavailability of complete and accurate information and/or the subsequent transpiration that underlying assumptions made by Commerzbank or by other sources relied upon in the document were inapposite.

Neither Commerzbank nor any of its respective directors, officers or employees accepts any responsibility or liability whatsoever for any expense, loss or damages arising out of or in any way connected with the use of all or any part of this document.

Commerzbank may provide hyperlinks to websites of entities mentioned in this document, however the inclusion of a link does not imply that Commerzbank endorses, recommends or approves any material on the linked page or accessible from it. Commerzbank does not accept responsibility whatsoever for any such material, nor for any consequences of its use.

This document is for the use of the addressees only and may not be reproduced, redistributed or passed on to any other person or published, in whole or in part, for any purpose, without the prior, written consent of Commerzbank. The manner of distributing this document may be restricted by law or regulation in certain countries, including the United States. Persons into whose possession this document may come are required to inform themselves about and to observe such restrictions. By accepting this document, a recipient hereof agrees to be bound by the foregoing limitations



Disclaimer (contd.)

Additional notes to readers in the following countries:

Germany: Commerzbank AG is registered in the Commercial Register at Amtsgericht Frankfurt under the number HRB 32000. Commerzbank AG is supervised by the German regulator Bundesanstalt für Finanzdienstleistungsaufsicht (BaFin), Marie-Curie-Strasse 24-28, 60439 Frankfurt am Main, Germany.

United Kingdom: This document has been issued or approved for issue in the United Kingdom by Commerzbank AG London Branch. Commerzbank AG, London Branch is authorised by Bundesanstalt für Finanzdienstleistungsaufsicht (BaFin) and subject to limited regulation by the Financial Conduct Authority and Prudential Regulation Authority. Details on the extent of our regulation by the Financial Conduct Authority and Prudential Regulation Authority are available from us on request. This document is directed exclusively to eligible counterparties and professional clients. It is not directed to retail clients. No persons other than an eligible counterparty or a professional client should read or rely on any information in this document. Commerzbank AG, London Branch does not deal for or advise or otherwise offer any investment services to retail clients.

United States: This document has been approved for distribution in the US under applicable US law by Commerz Markets LLC ("Commerz Markets"), a wholly owned subsidiary of Commerzbank AG and a US registered broker-dealer. Any securities transaction by US persons must be effected with Commerz Markets. Under applicable US law; information regarding clients of Commerz Markets may be distributed to other companies within the Commerzbank group. This report is intended for distribution in the United States solely to "institutional investors" and "major U.S. institutional investors," as defined in Rule 15a-6 under the Securities Exchange Act of 1934. Commerz Markets is a member of FINRA and SIPC.

Canada: The information contained herein is not, and under no circumstances is to be construed as, a prospectus, an advertisement, a public offering, an offer to sell securities described herein, in Canada or any province or territory thereof. Any offer or sale of the securities described herein in Canada will be made only under an exemption from the requirements to file a prospectus with the relevant Canadian securities regulators and only by a dealer properly registered under applicable securities laws or, alternatively, pursuant to an exemption from the dealer registration requirement in the relevant province or territory of Canada in which such offer or sale is made. Under no circumstances is the information contained herein to be construed as investment advice in any province or territory of Canada and is not tailored to the needs of the recipient. In Canada, the information contained herein is intended solely for distribution to Permitted Clients (as such term is defined in National Instrument 31-103) with whom Commerz Markets LLC deals pursuant to the international dealer exemption. To the extent that the information contained herein references securities of an issuer incorporated, formed or created under the laws of Canada or a province or territory of Canada, any trades in such securities may not be conducted through Commerz Markets LLC. No securities commission or similar regulatory authority in Canada has reviewed or in any way passed upon these materials, the information contained herein or the merits of the securities described herein and any representation to the contrary is an offence.

European Economic Area: Where this document has been produced by a legal entity outside of the EEA, the document has been re-issued by Commerzbank AG, London Branch for distribution into the EEA.

Singapore: This document is furnished in Singapore by Commerzbank AG, Singapore branch. It may only be received in Singapore by an institutional investor as defined in section 4A of the Securities and Futures Act, Chapter 289 of Singapore ("SFA") pursuant to section 274 of the SFA.

Hong Kong: This document is furnished in Hong Kong by Commerzbank AG, Hong Kong Branch, and may only be received in Hong Kong by 'professional investors' within the meaning of Schedule 1 of the Securities and Futures Ordinance (Cap.571) of Hong Kong and any rules made there under.

Japan: Commerzbank AG, Tokyo Branch is responsible for the distribution of Research in Japan. Commerzbank AG, Tokyo Branch is regulated by the Japanese Financial Services Agency (FSA).

Australia: Commerzbank AG does not hold an Australian financial services licence. This document is being distributed in Australia to wholesale customers pursuant to an Australian financial services licence exemption for Commerzbank AG under Class Order 04/1313. Commerzbank AG is regulated by Bundesanstalt für Finanzdienstleistungsaufsicht (BaFin) under the laws of Germany which differ from Australian laws.

© Commerzbank AG 2013. All rights reserved. Version 9.14

Commerzbank	Corporates	&	Markets	
-------------	------------	---	---------	--

Frankfurt	London	New York	Singapore Branch	Hong Kong Branch
Commerzbank AG	Commerzbank AG London Branch	Commerz Markets LLC	Commerzbank AG	Commerzbank AG
DLZ - Gebäude 2, Händlerhaus	PO BOX 52715	2 World Financial Center,	71 Robinson Road, #12-01	29/F, Two IFC 8
Mainzer Landstraße 153	30 Gresham Street	31st floor	Singapore 068895	Finance Street Central
60327 Frankfurt	London, EC2P 2XY	New York,	•	Hong Kong
		NY 10020-1050		
Tel: + 49 69 136 21200	Tel: + 44 207 623 8000	Tel: + 1 212 703 4000	Tel: +65 631 10000	Tel: +852 3988 0988





Karen Jones Head of FICC Technical Analysis

Tel. +44 207 475 1425

Mail karen.jones@commerzbank.com

Axel Rudolph Senior FICC Technical Analyst

Tel. +44 207 475 5721

Mail axel.rudolph@commerzbank.com

Zentrale Kaiserplatz Frankfurt am Main www.commerzbank.de

Postfachanschrift 60261 Frankfurt am Main Tel. +49 (0)69 / 136-20 Mail info@commerzbank.com